

Introduction Jets in heavy ion collisions

Characterizing Jets in Heavy Ion Collisions by Flow Method

P.K. Sahu

Institute of Physics Sachivalaya Marg Bhubaneswar - 751 005, India



Introduction Jets in heavy ion collisions

Outline

Introduction Jets in heavy ion collisions

Method

One jet Two jets

Calculations and Results

Events without jet Jet only events Events with jet and background Input and extracted jet transverse momenta Two jets plus background

Summary and Conclusion



Introduction

- At RHIC and LHC, jet production is considered to be an efficient probe for the formation of QGP
- ▶ The STAR experiment has published the results on v_2 as a function of p_t , at large p_t , v_2 stops growing and shows a saturation
- That indicates jet fragmentation, jet quenching and strong parton energy loss in QGP
- ► Energy loss of fast partons in a QGP ⇒ jet quenching

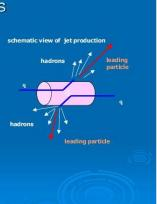


Introduction Jets in heavy ion collisions

Jets in HIC



- Hard scatterings in nucleon collisions produce jets of particles.
- In the presence of a color-deconfined medium, the partons strongly interact (~GeV/fm) losing much of their energy.
- "Jet Quenching"



QM2008, Jaipur, 5th February 2008

PHENIX



From Flow coefficients

The flow coefficients are nothing but the Fourier coefficients of the azimuthal distribution of particles produced in heavy ion collisions. These determined by doing Fourier analysis of the collisions data. Thus, given a normalized distribution of particles, P(φ) in azimuthal angle, we can expand in Fourier series

$$P(\phi) = \frac{1}{2\pi} \sum_{m=0}^{\infty} v_m \cos m(\phi - \phi_m).$$
 (1)

• The flow coefficients v_m are then

$$v_m = \int_0^{2\pi} d\phi P(\phi) \cos m(\phi - \phi_m), \qquad (2)$$

with $v_0 = 1$ because $P(\phi)$ is normalized.



One jet Two jets

► In the experiments, φ_m is not known and inaccuracies determination of φ_m from the data. Therefore convenient to eliminate φ_m and determine the flow coefficients by using two-particle correlation method

$$v_m^2 = \int d\phi_1 d\phi_2 P(\phi_1) P(\phi_2) \cos m(\phi_1 - \phi_2).$$
 (3)

► The definition of the flow in eq(2) is not weighted by any physical quantity. One can define flow of a physical quantity by weighting the averages by the corresponding physical quantity. Thus, the transverse momentum flow v_{m,pT} is

$$v_{m,p_T} = \int_0^{2\pi} \int_0^\infty d\phi dp_T p_T P(\phi, p_T) \cos m(\phi - \phi_m), \quad (4)$$



One jet Two jets

• Eliminate ϕ_m and determine the transverse momentum flow as

$$v_{m,p_T}^2 = \int d\phi_1 d\phi_2 dp_{T1} dp_{T2} p_{T1} p_{T2} P(\phi_1) P(\phi_2) \qquad (5)$$
$$\times \cos m(\phi_1 - \phi_2).$$

 For a given particle distribution in an experiment, the flow coefficients are determined by

$$v_{m}^{2} = \frac{1}{N^{2}} \sum_{i,j} \cos(\phi_{i} - \phi_{j})$$
(6)
and
$$v_{m,p_{T}}^{2} = \frac{1}{N^{2}} \sum_{i,j} p_{T,i} p_{T,j} \cos(\phi_{i} - \phi_{j}),$$
(7)

where N is the number of particles in the event and $p_{T,i}$ is the transverse momentum of i^{th} particle.



One jet

- ► Assume that the background particles N_b and a jet N_J number of particles are distributed uniformly.
- ▶ Thus, the probability distribution of $N = N_b + N_j$ particles

$$P(\phi, p_T) = \frac{N_b}{N} P_b(\phi, p_T) + \frac{N_j}{N} P_j(\phi, p_T),$$
(8)

where

$$\begin{array}{lll} P_b(\phi,p_T) &=& \displaystyle \frac{1}{2\pi} f_B(p_T) & \mbox{ for } 0 < \phi < 2\pi \\ & \mbox{ and } \\ P_j(\phi,p_T) &=& \displaystyle \frac{1}{\Delta \phi} f(p_T), & \mbox{ for } \phi_0 - \Delta \phi/2 < \phi < \phi_0 + \Delta \phi/2. \end{array}$$



One jet Two jets

▶ The transverse momentum distributions of background and jet particles have been normalized to unity. Thus $\int f(p_T)dp_T = \int f_B(p_T)dp_T = 1$. For this distribution, the expression for flow coefficients v_m is



 \blacktriangleright If the jet angle $\Delta\phi$ is small, then expand the cosine function in powers of $\phi_1-\phi_0,$

$$v_m^2 = \frac{N_j^2}{N^2} \Big[1 - \frac{m^2 \Delta \phi^2}{12} + \mathcal{O}(m^4) \Big].$$
 (10)

For this distribution, the variance $\sigma = \sqrt{(\phi_{av}^2) - (\phi_{av})^2} = \frac{\Delta \phi}{\sqrt{12}}$. In fact, for general azimuthal distribution function, we can show that

$$v_m^2 = \frac{N_j^2}{N^2} \Big[1 - m^2 \sigma^2 + \mathcal{O}(m^4) \Big],$$
(11)

Assume that the jet particles are distributed according to a probability distribution function which is symmetric about $\phi_{0,h}$ February 20



One jet Two jets

 \blacktriangleright Following the same methodology, the expression for p_T -weighted flow coefficients can be determined. One can write

$$\mathcal{D}_{m,p_T}^2 = \frac{N_j^2 < p_T >^2}{N^2} \Big[j_0(m\Delta\phi/2) \Big]^2 \\
= \frac{N_j^2 < p_T >^2}{N^2} \Big[1 - \frac{m^2\Delta\phi^2}{12} + \mathcal{O}(m^4) \Big] \\
= \frac{N_j^2 < p_T >^2}{N^2} \Big[1 - m^2\sigma^2 + \mathcal{O}(m^4) \Big], \quad (12)$$

where $\langle p_T \rangle = \int dp_T p_T f(p_T)$ is the average transverse momentum carried by a particle in the jet. Thus $N_j \langle p_T \rangle$ gives the total transverse momentum of the jet.



Two jets

⇒ Consider two jets emitted at azimuthal angles ϕ and $\phi + \pi$. We expect that a hard parton scattering would produce such jets having equal and opposite jet momenta.

 \blacktriangleright To consider such a situation, following particle distribution function $P(\phi, p_T)$ is chosen.

$$P(\phi, p_T) = \frac{N_b}{N} P_b(\phi, p_T) + \frac{N_{j1}}{N} P_{j1}(\phi, p_T) + \frac{N_{j2}}{N} P_{j2}(\phi, p_T),$$
(13)



One jet Two jets

where

$$P_{b}(\phi, p_{T}) = \frac{1}{2\pi} f_{B}(p_{T}) \quad \text{for } 0 < \phi < 2\pi$$

$$P_{j1}(\phi, p_{T}) = \frac{1}{\Delta\phi} f_{1}(p_{T}) \quad \text{for } \phi_{0} - \Delta\phi_{1}/2 < \phi < \phi_{0} + \Delta\phi_{1}/2$$

$$P_{j2}(\phi, p_{T}) = \frac{1}{\Delta\phi} f_{2}(p_{T}) \quad \text{for } \phi_{0} - \Delta\phi_{2}/2 < \phi + \pi < \phi_{0} + \Delta\phi_{2}/2.$$
(14)



One jet Two jets

➡ Note the number of jet particles, their opening angles and momentum distributions assumed to be different for the two jets. The computation of the flow coefficients carried out in the same fashion as

$$v_m^2 = \frac{1}{N^2} \Big[N_{j1} j_0(\frac{m\Delta\phi_{j1}}{2}) + (-1)^m N_{j2} j_0(\frac{m\Delta\phi_{j2}}{2}) \Big]^2$$
(15)

and

$$\psi_{m,p_T}^2 = \frac{1}{N^2} \left[< p_{T,1} > j_0(\frac{m\Delta\phi_{j1}}{2}) + (-1)^m < p_{T,2} > j_0(\frac{m\Delta\phi_{j2}}{2}) \right]^2.$$
(16)



First, for two jet case, the flow coefficients for even m are significantly larger than those for odd m. Particularly, if the two jets have similar opening angles and numbers of jet particles, the odd flow coefficients (close to zero) and much smaller than the even coefficients.

 \blacktriangleright On the other hand, if the opening angle of one of the jets is broadened significantly, the corresponding Bessel function would decrease rapidly with m and the pattern would look more like a single jet case.



Events without jet Jet only events Events with jet and background Input and extracted jet transverse momenta Two jets plus background

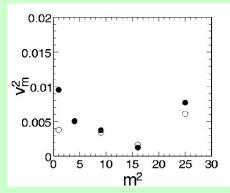
Calculations and Results

- The analysis is done for the number of jet particles varying from 10 to 20, the opening angle between π/6 and π/4 radians. The analyzes are done by using a p_T cut of 0.5, 0.75 and 1 GeV for background particles.
- ► The dynamical elliptical flow is observed to be of the order of 10 15%. Since we are determining v²_m, the contribution of dynamical elliptic flow to v²₂ is ~ 0.01 0.02.
- For an event with N particles, we compute the flow coefficients $v_m^2 = \frac{\sum_{i,j} \cos(m(\phi_i \phi_j))}{N^2}$. Fitting a curve $b cm^2$ to these values by minimizing χ^2 , we obtain the number of jet particles ($N_j^2 = bN^2$) and the jet opening angle ($\Delta \phi^2 = 12cN^2/N_j^2 = 12c/b$).



Events without jet Jet only events Events with jet and background Input and extracted jet transverse momenta Two jets plus background

Case of no jet



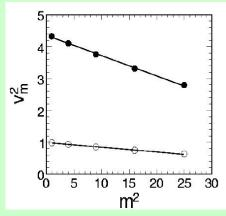
The closed (open) symbols are for with (without) p_T weight, the value of p_T cut used is 0.75 GeV. The flow coefficients are generally smaller than 0.005 and 0.015 for constant weight and p_T weighted coefficients respectively.

P.K. Sahu

Characterizing Jets in Heavy Ion Collisions by Flow Method



Case of only jet



Events without jet

Events with jet and background

Two jets plus background

Input and extracted jet transverse momenta

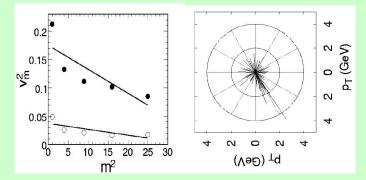
Jet only events

The values of flow coefficients are large in comparison with the events having only background particles.



Events without jet Jet only events Events with jet and background Input and extracted jet transverse momenta Two jets plus background

One jet case



 \checkmark For p_T cut of 0.75 GeV for background particles and 10 jet particles

 \ll In the 'wagon-wheel' plot, each line represents a particle in the event and the direction $(\Delta \phi)$ and the length (p_T) of the particle, respectively.



Events without jet Jet only events Events with jet and background Input and extracted jet transverse momenta Two jets plus background

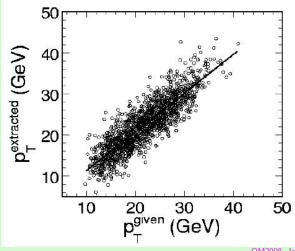
Extracted values

Input # of particles, jet p_T ,	extracted $\#$ of particles, jet p_T ,
p_T cut and $\Delta \phi$	$\Delta \phi$ (p_T weight), $\Delta \phi$ (w/o p_T weight)
10, 18.26, 1.00, $\pi/6$	10.52, 18.17, 0.43, 0.46
10, 18.26, 0.75, $\pi/6$	11.60, 18.17, 0.46, 0.57
10, 18.26, 0.50, $\pi/6$	14.11, 18.14, 0.56, 0.70
10, 18.26, 1.00, $\pi/4$	10.31, 18.17, 0.54, 0.53
10, 18.26, 0.75, $\pi/4$	11.44, 18.17, 0.53, 0.57
10, 18.26, 0.50, $\pi/4$	14.05, 18.18, 0.54, 0.77
10, 18.26, 1.00, $\pi/8$	10.56, 18.17, 0.39, 0.44
10, 18.26, 0.75, $\pi/8$	11.63, 18.17, 0.45, 0.59



Events without jet Jet only events Events with jet and background Input and extracted jet transverse momenta Two jets plus background

Correlation between input and extracted jet p_T



QM2008, Jaipur, 5th February 2008

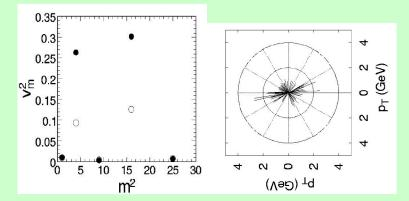
P.K. Sahu

Characterizing Jets in Heavy Ion Collisions by Flow Method



Events without jet Jet only events Events with jet and background Input and extracted jet transverse momenta Two jets plus background

Two jets case



The closed (open) symbols are for different (same) jet angle of both the jets using p_T cut. In the transverse momenta of the particles in a 'wagon-wheel' plot, two back-to-back jets can be identified in the figure.



Summary and Conclusion

- We have explored the possibility of identifying and characterizing the jet structure in a relativistic heavy ion collisions.
- ▶ We have shown that, there is a linear relation between the square of the flow coefficients v_m with m^2 and using this relation it is possible to estimate the number of jet particles, the jet opening angle and the jet transverse momentum.



- ▶ We have applied the method to simulated data having zero, one and two jets. We find that these three cases can be distinguished from the pattern of the flow coefficients. For the events with no jet, the flow coefficients are small. For one jet events, the flow coefficients are large and show the linear behavior discussed above. For the two jet case, the odd and even flow coefficients fluctuate with the odd coefficients being small.
- We feel that this method can be used in LHC experiments to isolate collision events having one and two jets and possibly extract the properties of jets.





- S. C. Phatak and P. K. Sahu, Phys. Rev. C69, 024901, (2004).
- S. Dash, D. K. Mishra, S. C. Pathak and P. K. Sahu nucl-th/0607014; Submitted to journal.